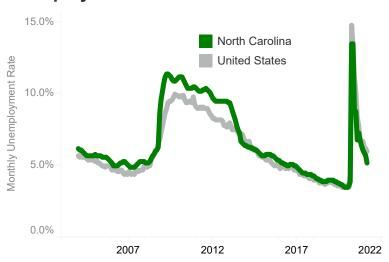
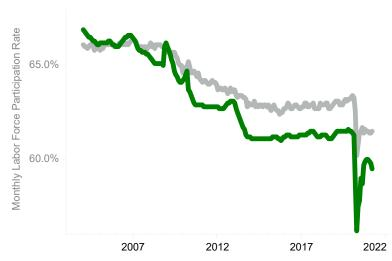
North Carolina's Economic Quarterly May 2021

Unemployment Rate



Labor Force Participation



Source: NC Department of Commerce, LEAD LAUS

March Unemployment Rate

North Carolina	5.2%
United States	6.0%

NC's March Labor Force

NC Change in Employed	44,472
NC Change in Unemployed	70,274
NC Labor Force Participation Rate	59.5%

% Change in Employed 0.2%
% Change in Unemployed -9.6%
Change in LFPR -0.3

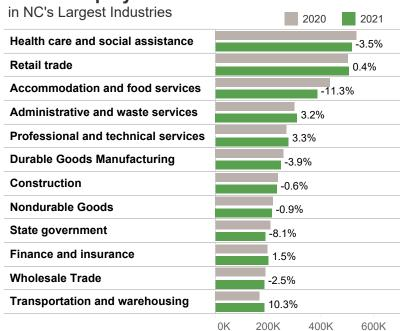
Employment

Job Growth Rate



Source: NC Department of Commerce, LEAD CES

March Employment & Growth Rates



Source: NC Department of Commerce, LEAD QCEW

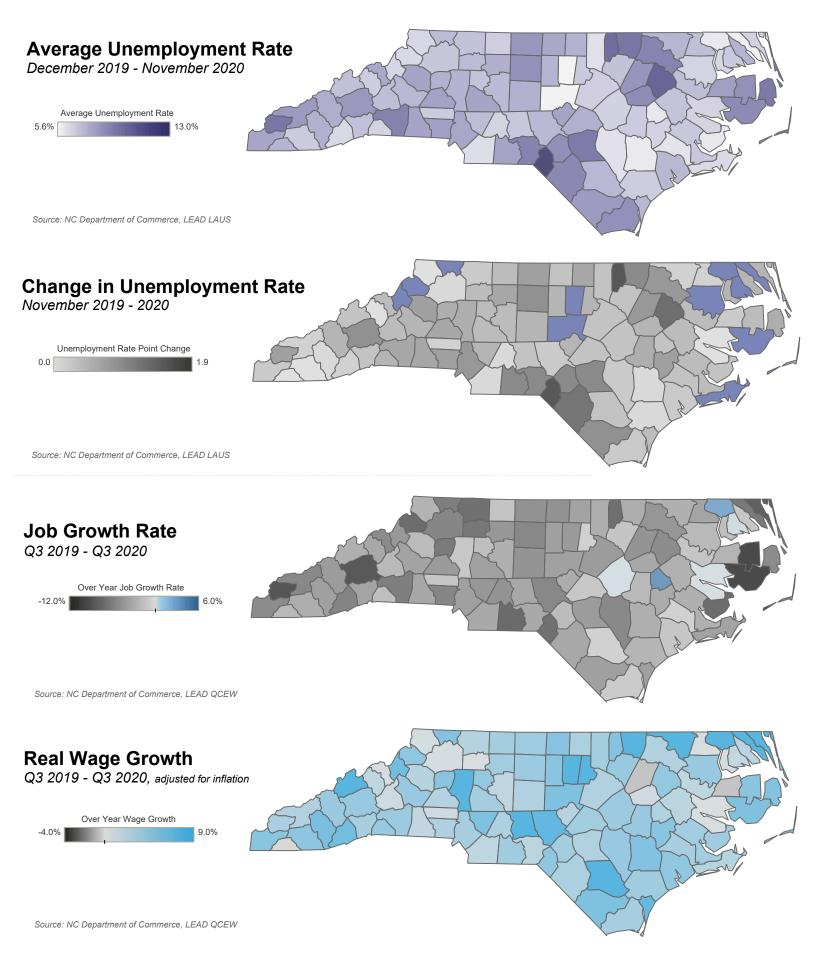
Mar '21 Average Private Weekly Wage Inflation Adj Mar '20

North Carolina \$949.20 +6.2%
United States \$1,043.52 +6.7%

March's Job Growth Over the Year









Summary

North Carolina saw a net gain of 17,300 jobs in March, the fastest rate of job growth since the pandemic began. A rapid increase in job openings demonstrates that employers are ramping up hiring efforts. However, a third straight month of labor force declines shows that labor supply is not keeping up with demand. Business contacts surveyed by the Richmond Fed expect conditions in the Carolinas to continue improving over the next six months.