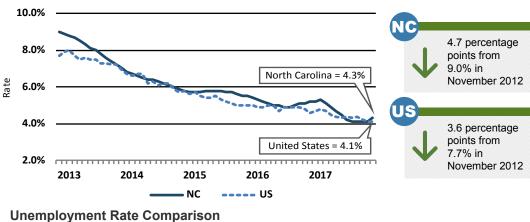
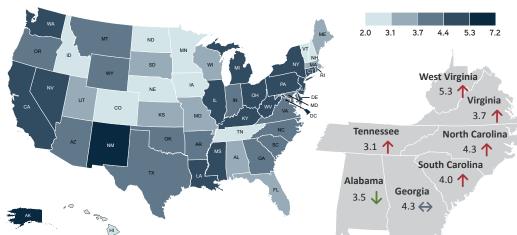
ΝC ΤΩΟΔΥ

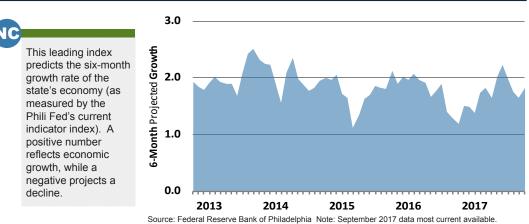
Despite North Carolina's increased unemployment rate, signs point to a continuation of our economic expansion heading toward 2017. Yes, the picture isn't quite as rosy as it looked this summer - with six straight months of increased unemployment insurance claims. However, broader trends remain positive. NC's continuing to grow jobs. More people are participating in the labor force. And the US economy as a whole, which greatly impacts local conditions, is showing no signs of slowing. Bring on '17.

Unemployment Rate Trend





Philadelphia Federal Reserve Leading Indicators for North Carolina



*All data produced in this publication are based off November 2017 figures, are generated by LEAD, and have been seasonally adjusted and/or smoothed unless otherwise stated. Dollar amounts have been adjusted for inflation using the Consumer Price Index.

December 2017

Monthly Dashboard*

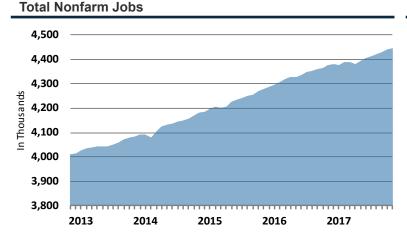


Source: The Conference Board; BLS; LEAD Note: October 2017 data most current available at time of release.

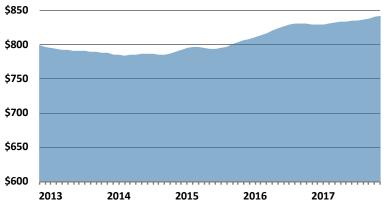
Manufacturing Hours Worked

0.5% over the month

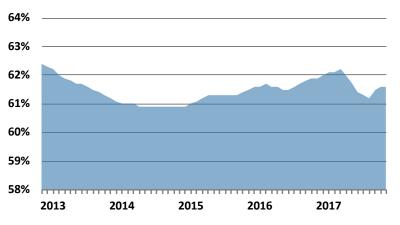
↓ 0.7% over the year Note: Not Seasonally Adjusted



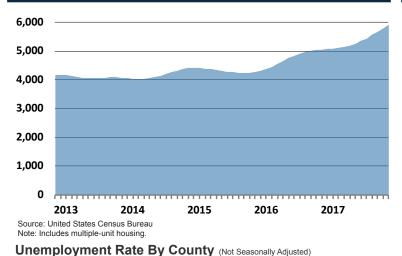
Average Real Weekly Earnings (Private Nonfarm Sector)



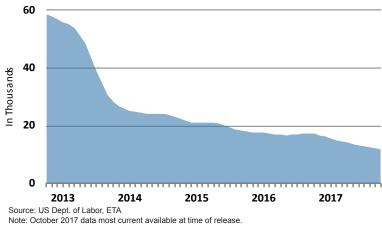




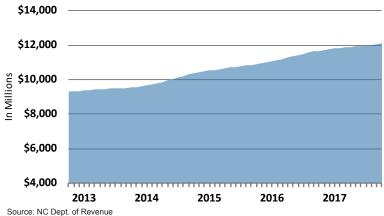
Residential Building Permits



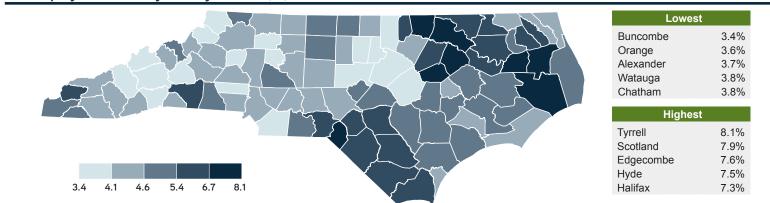
Initial Unemployment Insurance Claims



Real Taxable Retail Sales



Note: October 2017 data most current available at time of release



*All data produced in this publication are based off November 2017 figures, are generated by LEAD, and have been seasonally adjusted and/or smoothed unless otherwise stated. Dollar amounts have been adjusted for inflation using the Consumer Price Index.