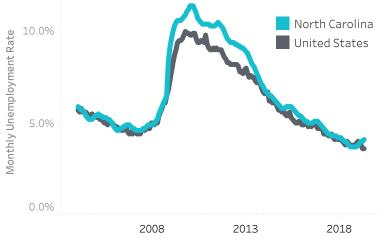
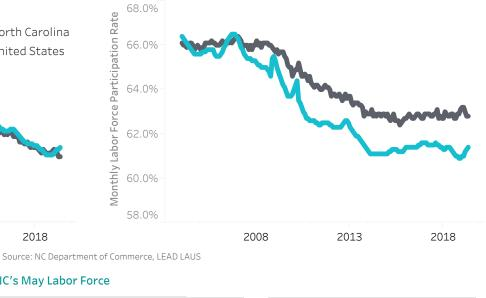
Unemployment Rate



Labor Force Participation



May Unemployment Rate

	2018	2019
North Carolina	4.0%	4.1%
United States	3.8%	3.6%

NC's May Labor Force

NC Change in Employed	14.161	% Change in Employed	0.3%
5 1 5	, -	5 1 5	
C Change in Unemployed	4,474	% Change in Unemployed	2.2%
NC Labor Force Participation Rate	61.4%	Change in LFPR	0.1

Health Care & Social Assistance

Accommodation & Food Srvs.

Durable Goods Manufacturing

Prof., Scientific, & Technical Srvs.

Non-Durable Goods Manufacturing

Trans., Warehousing, & Utilities

Source: NC Department of Commerce, LEAD QCEW

Admin., Support, & Waste Mgmt. Srvs.

Retail Trade

Construction

State Government

Finance & Insurance

Wholesale Trade

Job Growth Rate

May Employment & Growth Rates in NC's Largest Industries 2018

2019

2.3%

1.3%

2.6%

-0.2%

1.9%

4.5%

1.5%

-1.7%

0.4%

2.0%

1.4%

400K

Monthly Employment

Change from

600K

5.6%

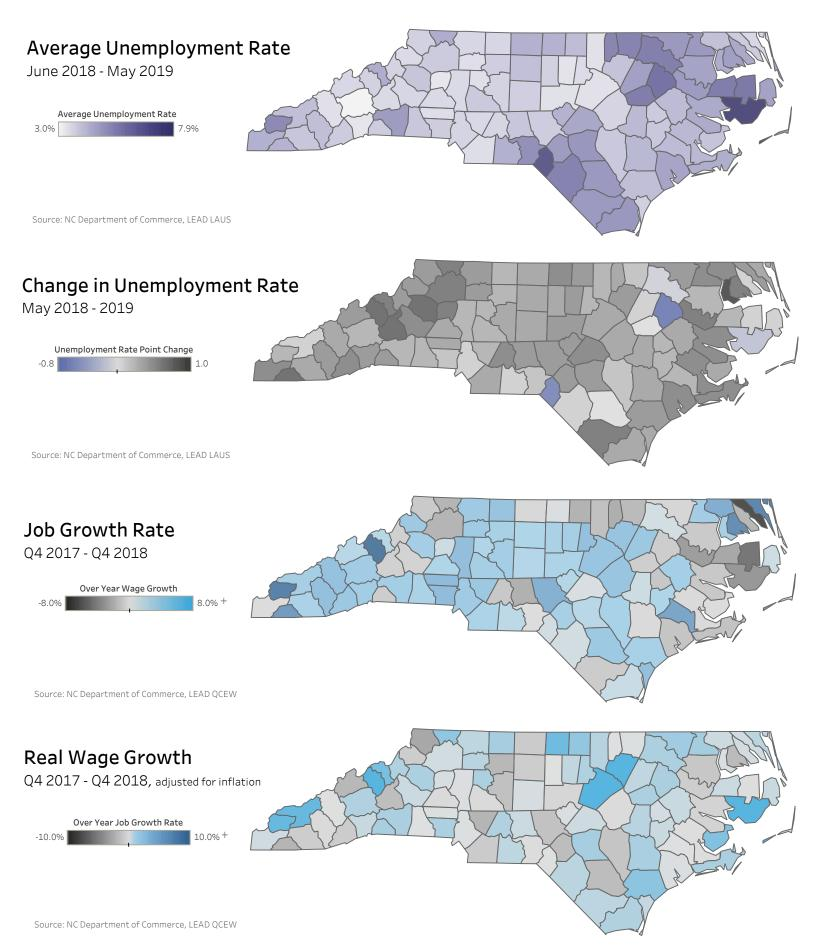
200K

0К

May '19 Average



May's Job Growth Over the Year		Private Weekly Wage	Inflation Adj May '18	
North Carolina	1.5%	North Carolina	\$859.79	-1.5%
United States	1.6%	United States	\$951.48	1.0%



Summary



The unemployment rate for NC and most of its counties has slowly risen since the state rate bottomed out in late 2018. Despite being 0.5 points higher than the US rate in May, NC's economy is still healthy and growing. Labor force participation is rising statewide as more people enter, re-enter, and/or elect to remain working to fill employers' needs for qualified workers. However, growth is not evenly distributed across the state - with over-the-year declines in jobs or wages impacting over a third of counties. Despite this mix of economic news, a widespread slowdown in NC's economy does not appear imminent.