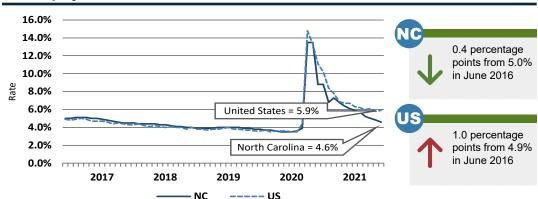
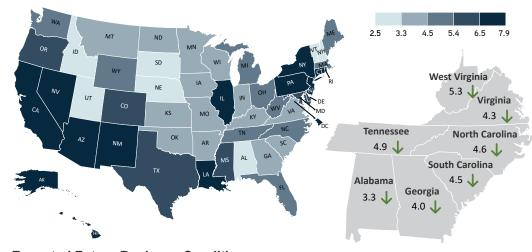
# NC TODAY

June saw the strongest job growth since last summer in North Carolina, along with declining unemployment and stable labor force participation. Employers continue to post new job openings at a blistering pace, while real wage earnings have held steady despite an uptick in price inflation. Although our state has yet to regain all the jobs lost during the COVID-19 recession, expectations for future business growth remain near their highest level in more than three years.

## **Unemployment Rate Trend**



## **Unemployment Rate Comparison**

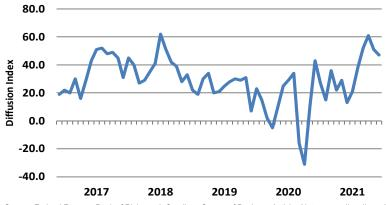


# **Expected Future Business Conditions**

NC/SC This is an index of expected business conditions over the next six months based on a survey of contacts in the Carolinas. A positive number reflects expected growth, while a negative

number reflects

expected decline.



Source: Federal Reserve Bank of Richmond, Carolinas Survey of Business Activity. Not seasonally adjusted.

\*All data produced in this publication are based off June 2021 figures, are generated by LEAD, and have been seasonally adjusted and/o smoothed unless otherwise stated. Dollar amounts have been adjusted for inflation using the Consumer Price Index.

# Monthly Dashboard\*



# **Unemployment Rate Change**

↓ 0.2

1 0.1

# Change in Employed

12,600 (0.3%) **1**8,000 (> -0.1%)

## Change in Unemployed

**4** 8,422 (3.5%)

**168,000 (1.8%)** 

# Change in Labor Force **Participation Rate**

↔ 0.0 to 59.2%

↔ 0.0 to 61.6%



Data

#### **Employment**

4.502.400 Total Nonfarm Jobs

1.900 over the month

1 245,100 over the year

#### **Initial UI Claims**

28,214 claims filed

13,902 over the month

103,655 over the year Source: US Dept. of Labor, ETA Note: Not Seasonally Adjusted

## Real Taxable Retail Sales

\$99.7M over the month

\$1,488.3M over the year

Source: NC Dept. of Revenue Note: May 2021 data most current available at time of release

## **Residential Building Permits**

↓ 0.3% over the month

1 25.2% over the year

Source: United States Census Bureau Note: Includes multiple-unit housing

# **Job Openings**

7.3% over the month

91.4% over the year

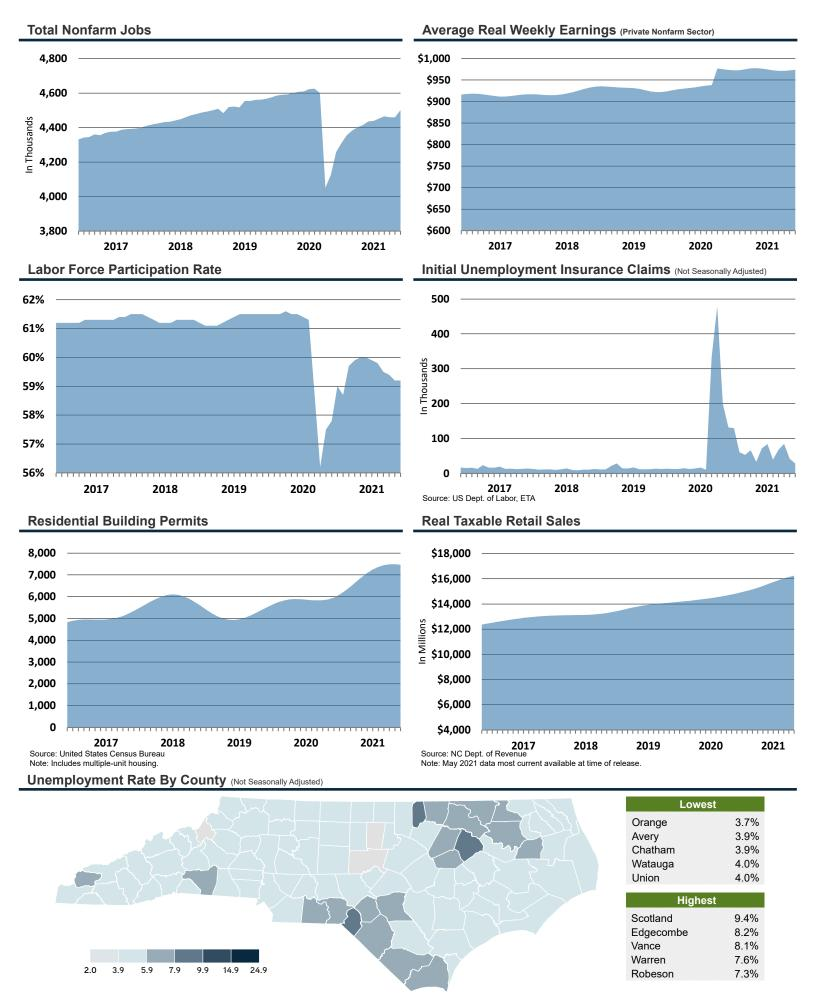
Source: LEAD: The Conference Board Note: May 2021 data most current available at time of release.

#### Manufacturing Hours Worked

1.2% over the month

2.0% over the year

Note: Not Seasonally Adjusted



<sup>\*</sup>All data produced in this publication are based off June 2021 figures, are generated by LEAD, and have been seasonally adjusted and/or smoothed unless otherwise stated. Dollar amounts have been adjusted for inflation using the Consumer Price Index.