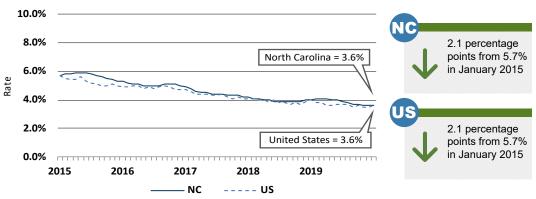
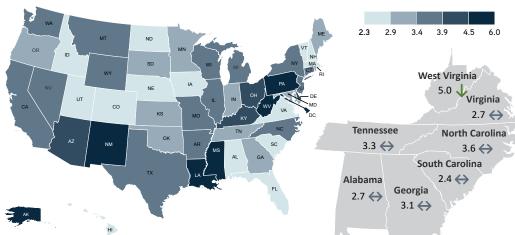
ΝC ΤΩΟΔΥ

With current economic conditions changing rapidly, data from January may appear meaningless. However, January's data (and February's, when released) will complete the picture of NC's economy prior to the coronavirus outbreak – serving as a baseline for the impacts to follow. What we know now is that NC's economy was doing fairly well through the first month of 2020 – shown in the unemployment and housing numbers. Whether the sharp decline in job postings was predictive of a turn or something temporary will remain unknown. It will take another couple months before the effects of the pandemic appear in this data and many more before the full impacts are understood.

Unemployment Rate Trend



Unemployment Rate Comparison



Philadelphia Federal Reserve Leading Indicators for North Carolina



Source: Federal Reserve Bank of Philadelphia Note: December 2019 data most current available *All data produced in this publication are based off January 2020 figures, are generated by LEAD, and have been seasonally adjusted and/or smoothed unless otherwise stated. Dollar amounts have been adjusted for inflation using the Consumer Price Index.

January 2020

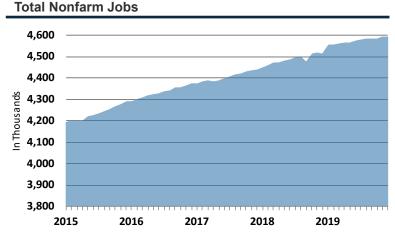
Monthly Dashboard*



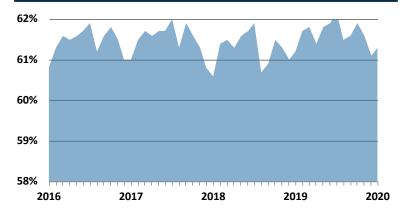
Manufacturing Hours Worked

1.7% over the month

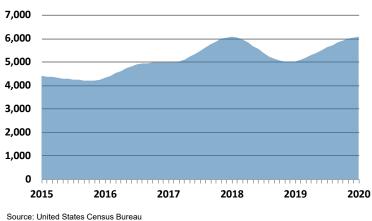
↓ 1.2% over the year Note: Not Seasonally Adjusted



Labor Force Participation Rate





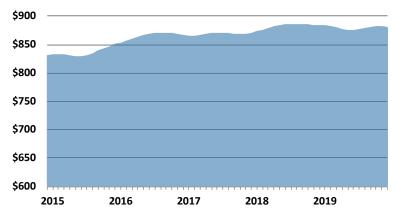


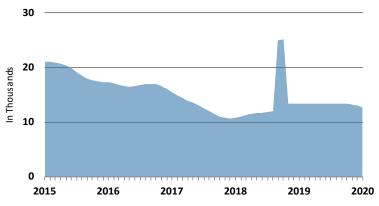
Note: Includes multiple-unit housing.

Unemployment Rate By County (Not Seasonally Adjusted)

Average Real Weekly Earnings (Private Nonfarm Sector)

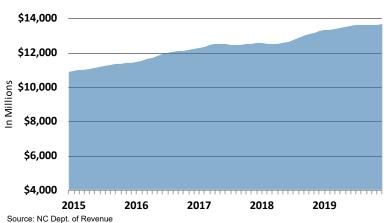
Initial Unemployment Insurance Claims



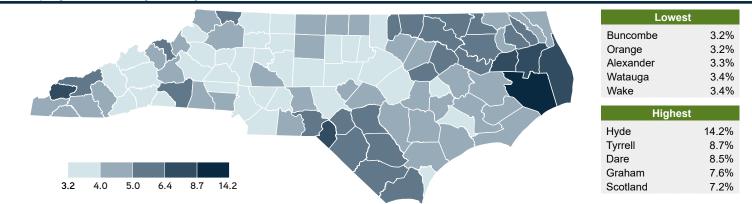


Source: US Dept. of Labor, ETA

Real Taxable Retail Sales



Note: December 2019 data most current available at time of release.



*All data produced in this publication are based off January 2020 figures, are generated by LEAD, and have been seasonally adjusted and/or smoothed unless otherwise stated. Dollar amounts have been adjusted for inflation using the Consumer Price Index.